

A project of Volunteers in Asia

Rice Husk Ash Cement

by Ray Smith

. 1

Published by:

. 1

, Intermediate Technology Development Group (ITDG)

Available from:` 🧋

Intermediate Technology Publications 9 King Street London WC2E 8HN ENGLAND

Reproduced by permission.

Reproduction of this microfiche document in any form is subject to the same restrictions as those of the original document.

RICE HUSK ASH CEMENT Progress in development and application

Ray Smith



RICE HUSK ASH CEMENT

Progress in Development and Application

. A report on site visits to

9,

ł.,,,

India, Nepal and Pakistan

by R. G. Smith Building Research Estáblishment Watford. Intermediate Technology Development Group Limited 9 King Street London WC2E 8HN

© Intermediate Technology Publications Limited

23

.

Printed by Steers Limited, Printers, Rugby.

-1

0

PREFACE

The use of the ash resulting from burning rice husk as a cementitious binder in conjunction with lime has been receiving increasing attention over recent years. It would appear to offer the attractive prospect of providing a low-cost alternative cement by simple, village-scale technology using a readily available agricultural The need for such materials is waste material. clear, as the conventional binder, Portland cement, is commonly unavailable or expensive particularly in rural communities where, indeed, its highstrength, rapid_setting properties are not of primary importance to the low-rise building or simple civil engineering work typically undertaken in these areas.

The basic research and development work into rice husk ash (RHA) cement technology has been undertaken by a variety of institution's and individuals, principally in the ,Indian sub-continent, and several attempts have been made to commercialise and disseminate the technology. Reports on this work are sparse, and in particular there has been a lack of independent comparative data on the various approaches used; these, it will be seen from this report, contain significant differences in terms of the final product and the production process These differing used. approaches were adopted for good reason and, as in all appropriate technologies, it is unlikely that a single process will emerge as being the unique solution for all situations. This report is not, therefore, intended to be a guide to the "best buy" in RHA cement technology but is an attempt to bring together comparative data on the various initiatives for the benefit of those contemplating the use of such a material in their own region.

The report must be read with all the usual cautions; in particular the laboratory tests were performed on 'grab' samples and should not be seen as definitive or statistically significant.

Our thanks are due to those people and institutions visited who gave their time and shared their experiences freely with the compilers of this report.

F. R. Almond, Intermediate Technology Industrial Services, February 1984.

E CARA

SUMMARY

*

. Fr

The purpose of the four-week visit was to conduct a 'state-of-the-art' review of rice husk ash cement technology and production in the Indian sub-continent. Twelve specific locations were visited to discuss research and development. Visits to pilot and commercial production plants were included, and samples were collected for later analysis in the UK.

Some of the completed research. still awaited application but some was being applied. Commercial production was often held up through non-delivery of raw material, failure of power supplies or mechanical breakdown, but some rice husk ash cement was being made, sold and used.

Research workers had found that it was necessary to limit the temperature of the burning husks to no more than 700°C to obtain an amorphous ash which would be reactive with lime, although in some production processes this temperature was exceeded.

It had been found that the ash needed several in hours of grinding to produce a sufficiently fine powder. The period in practice using ball mills varied between 1.5 and 5 hours.

In most cases the cement was made by mixing one part of lime with two parts of rice husk ash (by weight). Sometimes ordinary Portland cement was used in place of lime. It was commonly recommended that for building use, one part of rice husk ash cement should be mixed with 3 parts sand (by volume).

The rice husk ash cement is much cheaper than ordinary Portland cement for a given weight and in spite of richer mixes being used in practice it is still cheaper to make mortars from the rice husk ash cement. Capital investment of some £12,000 may be required for a complete plant.

Results of tests in UK laboratories are given and are compared with manufacturers' claims and with requirements in the most relevant Indian and British Standard Specifications.

The rice husk ash cements often exceeded the requirements of the Indian Standard for Lime-Pozzolana Mixture. In general they should be suitable for use in making mortars, renderings for walls, and some lower strength requirement concrete.

It is recommended that the technology be applied in other rice-growing countries of the world.

CONTENTS

1.

2.

з.

4.

5.

6.

7.

8.

9.

	50	Page
	INTRODUCTION	1 2
	SITE VISITS	`2 ້
	2.1 INDIA	2
	2.2 NEPAL	13
- 	2.3 PAKISTAN	15
	COMPARISON OF PRODUCTION METHODS AND RECOMMENDATIONS FOR USE	28
•	TESTING OF SAMPLES IN UK	29
	RESULTS OF UK LABORATORY TESTS	29
	COMPARISON OF PRODUCERS 'DATA WITH UK RESULTS	® 31
•	COMPARISON OF EXPERIMENTAL DATA WITH STANDARDS REQUIREMENTS	31
*	ECONOMICS	32
	CONCLUSIONS	34
	RECOMMENDATIONS	36
	TABLES	38

10. 11.

KEY TO INSTITUTES

INDÌA Α Cement Research Institute of India, "New Delhi Indian Institute of Technology, Kanpur В Birla Institute of Scientific Research, С Ranchi D Central Building Research Institute, Roorkee NEPAL Research Centre for Applied Science and Ε Technology, Kathmandu

PAKISTAN

 \mathbf{F}

3 L

Pakistan Council for Scientific and Industrial Research, Karachi

INTRODUCTION

1.

Throughout the world eighty million tonnes of husk become available each year during the processing of rice. Some is used as packaging or fuel, but the greatest proportion is dumped as a waste by-product.

Several institutes have investigated thé properties of the ash of the burnt husk, which contains a high proportion of silica, and there has been some commercial exploitation of its pozzolanic reaction with lime to form a cementitious material of potential use in the building and construction industry. Research was carried out in the United States by P. K. Mehta, and later the first meeting of the United Nations (ESCAP) National Focal Points for Regional Centre for Technology Transfer (Bangalore, India), in 1978 decided that RCTT should promote rice husk (RHA) cement technology. ash / In consequence, three international RHA cement workshops have taken place; at Peshawar (Pakistan 1979), Alor (Malaysia 1979) and Delhi (India 1981), Setar where information was presented and discussed. Training centres, compilation of a Standard Specification, study of use in building and preparation of a manual on manufacture were recommended. An information centre has been established at Bangalore/

The Intermediate Technology Industrial Services (ITIS) unit of the Intermediate Technology Development Group/requested a review of the current state of this art of producing a cementitious material from rice husks in the Indian sub-continent. It was already known that development work had been done there by several organisations. Various claims, reports and publications gave a confúsing picture of the situation and there was no 'overall comparative review of the subject. ITIS recognised the potential benefits of making these materials in India and also in other rice growing areas of developing countries to increase the supply of building materials, especially where ordinary Portland cement was expensive or scarce. Such use would also effectively dispose of and utilise, an agricultural waste, improve rural economy and generate employment, with low capital costs. ITIS wished to be in a position to make recommendations so, in 1982 the author, a member of the staff of the Overseas Division, BRE, visited India, Nepal and Pakistan to gain first-hand information.

Professor D. J./Cook, Associate Professor in the Department of Civil Engineering at the University of New South/Wales, accompanied the author for part of the visit.

SITE/VISITS

2.

Discussions on research into the various processes were held at six institutes and visits were made to inspect the commercial enterprises utilising the process of each institute. The map (Figure 1) shows the location of places visited, and other centres of information. This section of the report describes discussions and site visits but a more detailed comparison of methods, properties of the products and economics is made in later sections.

Conversion of local currencies into Sterling is based upon rates operating at the time of the visit namely: £1 equivalent to Indian Rs. 16, Nepalese Rs. 24, Pakistani Rs. 19.

2.1 INDIA

Research Institute A

Small experimental units for burning husk had been built and operated and 'know how' and services had been sold to entrepreneurs. It was claimed that a consistently good product was best obtained by controlling the burning temperature of husks to less than about 600 to 650 C is in order to produce active amorphous ash. Higher temperatures were said to result in a crystalline less-reactive ash.

Ready-burnt ash such as that obtained from parboiling of rice had been found unsatis factory, being up to 95% crystalline. Early laboratory experiments with a round brick-built incinerator with little ventilation (Figure 2) did not produce A small square incinerator/(Figure 3) good ash. of open brickwork with metal mosquity netting to retain husks and ash had the advantages of less thermal mass, and greater access /for air. А satisfactory reactive ash was claimed to be produced. The fairly high carbon content of the ash produced did not prevent it from being acceptable. Different sources of husk had shown variations in ash residue after burning, from 20 to 28% by weight of husk, and silica content of the ash was from 82 to 96%, although all these could be used satisfactorily. In order to

high standard obtain the desired it was recommended that, for commercial manufacture, the lime be produced at the same location, limestone being brought in and burnt in kilns under the same careful supervision as used in burning husks, rather than purchasing ready-made lime from the Hydraulic lime, which can existing market. produce some calcium silicate itself, was found satisfactory. Too high a proportion of lime in admixture with ash was said to delay the development of strength of the product in use, and a weight ratio of 1:2 lime:ash was used.

To obtain sufficiently fast reaction rates between ash and lime it was necessary to grind the ash in a ball mill for one hour, then add lime, and continue milling for a further half hour to mix the components. Entrepreneurs were encouraged to mill the ash for 1.5 hours to be more certain of attaining the necessary fineness. They were also advised to obtain a ball mill of slightly larger capacity than that required for continuous use, to allow for breakdowns and the inevitable interruptions in electric power supply. Such a mill is available in India ready-made, its size being 1.5 x 1.5 m with a 15kW motor.

A two tonne per day output, which may be suitable for rural use adjacent to a rice mill, was reckoned to be the minimum economic size. Such a plant would be run by sine people (one supervisor, one lime kiln operator and 7 unskilled labourers). The Institute listed items of capital expenditure, of which the ball mill complete with ball charge was the most expensive at £5,000, followed by an allocation of nearly £4,000 for civil works which included boundary walls, storage and equipment accommodation, and the cost of 1000m² of land at £1,200. A lime kiln and husk incinerator (scaled up from the earlier "experimental design) were each priced at £500. Other items brought the total of fixed capital to £12,000.

The annual costs of running the plant for 330 days per year at 90% capacity were also indicated. Raw materials were a small part of the whole: cost for rice husk was taken as charges for transportation only, so the 1950 tonnes required annum would cost £1,180. per 300 tonnes of limestone plus transport would cost £1,800. Cinder for burning the \limestone would cost £1,300; electricity, chiefly for the ball mill, was calculated at £220 but this seems to be an underestimate. Depreciation of equipment would be anticipated at £750, largely due to wear of the ball mill shell, which might last only three years. Salaries of £2,250, and similar amounts for interest on loans and for packaging plus a number of smaller items would give a total annual cost of £12,000 or £19 per tonne. With an estimated selling price of £27 per tonne this would yield a return on investment of 32%.

The above selling price was much lower than the lowest price for ordinary Portland cement (OPC) of at least £40 per tonne. One third of the OPC production in India must now be sold on the open market (since February 1982), and it commands an even higher price, up to about £95 per tonne. RHA cement therefore appears very attractive economically.

Agreements had been signed with entrepreneurs \in four States for plants with 4, 4, 3 and 10 tonnes per day capacities respectively. Agreements are made with a payment by entrepreneurs for plant commissioning, rowtine testing, examination of samples for the first month or so, and occasional testing and advice later. Laboratory tests were to ASTM, for water retention, water demand, fineness, compressive strength, slump (on flow table), and lime reactivity of ash (at 50°C). No specific standard for RHA cement existed but the were generally assessed products by the requirements of IS 4098. Specification for Lime -There was little feedback of Pozzolana Mixture. detailed information from plants at the time of the visit, except from one which was visited later, as part of the review. The larger plant which had two mills, each, 1.8 x 1.8 m, was reported to be not working, due to some mechanical failure.

Six more parties were about to sign agreements and a further 400 enquiries had been received.

It was envisaged that in rural communities village people would bring their rice to a local mill, and could purchase RHA cement from the adjacent plant, taking it to their villages using the same transport as for the rice.

Experiments carried out by the Institute demonstrated the fairly successful use of RHA cement:sand mixes for renderings (1:3 by volume). Although cracks had appeared in some elevations, the renderings seemed well attached to the brickwork. Fair-faced brickwork built with RHA cement:sand mortar (1:6 by volume) (Figure 4) showed satisfactory performance as a mortar. RHA cement was not recommended for reinforced concrete work.

Production Plant Al Institute A)

2

(using technology of

Approximately eight workers were seen to be busily engaged. Eight incinerators were being operated, in spite of rain and wind at the time of the visit, which made working conditions difficult (Figure 5). It was observed that unburnt husk was in and around the bottom area of some incinerators, yet fortunately the workers managed to avoid collecting unburnt material with the ash. It was said that a thermocouple enabled burning temperatures to be monitored and controlled, but there was some difficulty in obtaining a meaningful reading with the instrument when placed in a pile of hot ash lying in a storage shed.

Two brick-built lime kilns were at the site? (One was to the design of the Khadi and Village Industries Commission, but was not used, since the workers preferred the other which was built to their own traditional design. It was 3.25m high, approximately 2 m diameter internally at the top, tapering to 1.5 m at the base. No lime burning was possible at the time of the visit because limestone deliveries from the quarries had been disrupted by landslides which had dislocated road transport. A simple flat area was available for slaking quicklime with water.

The ball mill (Figure 6) was apparently in working order, though unfortunately the electricity supply had been temporarily interrupted. Consequently no product was being made at the time of the visit, though a sample was obtained, and a representative sample of ash was taken from the storage shed.

When the product was being made it was sold and used locally, though some was transported to the nearest city. Its performance was said to be satisfactory and when inspected, it did appear so. It had been used for construction both in the plant and in the adjoining rice mill for mortars, renderings and for construction of a flight of steps.

Research Institute B

An amorphous ash, obtained by burning husks at less than 750°C, was claimed to be desirable, but use of any type of ash which might become available was considered. This was because rice husk was being increasingly used as a fuel, so that it might not be cheaply available in a few years' time, for burning in special incinerators. Consequently a technique which could be modified " according to prevailing conditions was advocated. Although 2 hours grinding was adequate for amorphous ash, longer periods of grinding, of 6 hours or so, could be effective in increasing the strength of cements made from more crystalline ash. To conserve energy and improve efficiency of production, appropriate minimum grinding times should be used for each particular ash. Up to 10% carbon had not proved deleterious.

Where husk was available controlled burning at a sufficiently low temperature would give a highly reactive ash which needed little grinding in order to obtain adequate cement strengths. cylindrical metal wire mesh basket, 1.2 m high and 0.6 m in diameter, lined with a finer wire netting to retain husks, set in a mild steel frame on legs, and with a perforated metal chimney up the centre had proved successful as an incinerator (Figure 7). To operate, a fire was kindled at the base between the legs. A damper was provided at the chimney base so that with it open, air could . flow in at the base or with it closed, air would be drawn in through the husks in the basket. These fire was allowed to burn up through the husks, volatile matter from them entering the chimney and shooting out of the top in a large flame. As husk burnt the top level fell, and was topped up with more husk. The whole lot was burnt out in less than two hours. In theory the volatiles could be taken off from the chimney for combustion elsewhere, though ducting would diminish the draught through the fire. However this might be the basis of utilising the fuel value of the husks. Alternatively, rows of such incinerators might be operated under some device which needed heating (e.g. in the drying of food crops). There was no convenient method of removing ash and the incinerators had to be tipped over by hand.

The BET method for determining specific surface area of husk burnt in a laboratory furnace had shown a decrease in area with increasing burning temperature. After determining the surface area of the ash, it was inferred from this relationship that temperatures had been approximately 400°C, but no direct temperature readings seem to have been taken from the incinerator.

Ash was used for two different products. One was produced by grinding ash and mixing with ordinary Portland cement (OPC). The other was made by grinding ash and hydrated lime together. OPC and lime were bought as available on the market.

The suggested size of ball mill for both products was $1.5 \pm 1.5 \pm m$, with a $25kW \pm motor$, capable of producing at least 1.7 tonnes per day, or more for a soft ash. A grinding medium of 3 tonnes of cast iron or steel balls, 20-25 mm in diameter was used, but no special mill lining was specified.

The lime-ash material was said to be the slower setting of the two products, but-accelerators, other than up to 10% OPC, were not recommended as they would be an added complication and expense.

Proportions of lime and ash varied; for every part by weight of lime, from 1 to 2.5 of ash might be added depending upon requirements in use. It was satisfactory for masonry and foundations or general concreting work, but never for reinforced concrete. Proportions of OPC to ash 'could be one part by weight OPC with from 0.5 to 1.5 parts ash, depending whether high or ordinary strength was required. Instead of OPC, Portland pozzolana cement (PPC) may be used. PPC is OPC containing brick dust or other pozzolanic material, and one part would be mixed with from one to two parts ash by weight, depending upon whether strong or normal properties were needed.

For practical use as mortars, the lime-ash material would be mixed with sand in volume ratios from 1:1.5 to 4 and the OPC-ash material from 1:2 to 5 depending upon properties required.

It was emphasised that in practical use it should be remembered that although these cementing materials are sold by weight they are less dense than OPC. The lime-ash material in particular has a bulk density approximately half that of OPC. So there will be have to be nearly twice the volume to obtain the same weight ratio to sand and aggregate. Cubes had been cast and tested to ascertain the properties obtained when used in construction. Strength after 28 days was fairly high, a 1:3 mix of the OPC-ash material to sand being stronger than 1:3 lime-ash to sand. Pieces remaining from the test were inspected and appeared to be of good quality.

It cost approximately £30 to produce a tonne of either product which might be sold at £50. Actual and comparative costs with OPC were difficult to make at the time of the visit due to the recent change in marketing policy of the OPC as mentioned previously, but as OPC prices on the free market were rising at the time, RHA cements apparently gained an advantage.

The suggested production plant was similar in capacity to the plant A. The following costs presented here had not been updated for a few years so will be low. However, of the fixed capital required the ball mill cost at £4,500 and land at £1,200 were similar to the figures provided for Institute A. Allocation for buildings etc at £1200 was not directly comparable with A as boundary walls etc., were not mentioned. Total fixed capital was therefore approximately £7,000.

Estimates of annual costs of running the plant for 300 days per year, on three shifts per day for three workers per shift (less workers than A as ash is bought ready-burnt) plus materials, power and packing were difficult to assess with varying raw material prices, but may be between £8,000 and £14,000. Higher cement-content products will increase cost.

Indian patent no: 142966 existed on the process. Many enquiries about the process, were reported and a number of entrepreneurs had commenced or were planning to commence manufacture in various places, within four separate States.

Of these only two were stated to be in production and there was some doubt about the others. Production of these plants was generally the lime-ash material.

In addition there were two other plants in operating condition and it was intended that they should both become not only production plants, but also demonstration and training centres for further developments. Numerous enquiries had been received from India and from overseas. The following criteria were suggested before considering development.

- 1. Is there the ability to absorb the technology?
- 2. Does the necessary infrastructure exist?
- 3. Does sufficient need for the product exist?

Production Plant Bl (using technology of Institute B)

The plant had three entrepreneurs who engaged eight workers.

At the time of the visit husks were being burnt (Figure 8) in a large open pile 2.5 m high, partly contained by a circular brick wall 16 m in diameter. The consultant from Institute Balaimed to have advised against this procedure which he forecast would give ash with low reactivity A quarter of the contents in the whole enclosed area was removed each day and replaced with new husk, though the extreme bottom of the pile was never cleared out. The fire was thus allowed to move round the area from one quarter to the next. It was said that wind direction had no effect.

Some ready-burnt boiler ash was sometimes brought in to supplement the supply, but was further burnt by laying it on top of the already burning husks in the incineration area.

The proprietors said they were planning to construct a large brick built type of incinerator.

The ash was normally ground by ball milling for five hours, then mixed with lime or cement and milled again, but prior to the visit the mill had broken down and had been removed elsewhere for repair. Two new smaller mills, each $1.2 \times 1.2 \text{ m}$ were seen being installed (Figure 9), but as they were not yet operational, no actual product was. being made for sale at the time of the visit.

When in production 1 part of lime was mixed with 1.5 parts of ash by weight, and setting accelerated by the addition of secret additives. These were probably common salts, but no statement was made by the proprietors. OPC was used instead of lime, in the same proportion, for an alternative product. An 'Instructions for Use' leaflet in English and Hindi was included with every bag. Due to difficulties in obtaining OPC, some product was made using 1 part of PPC, with 1 part ash.

Current prices were said to be £40 and £52 per tonne for the two types respectively. No detailed information was obtained on economics of the plant, but it was said to be profitable, and the partners were planming to increase production.

Mix proportions for mortar and concrete were clearly stated - by weight 1:4 cement:sand and 1:2:4 cement:sand:coarse aggregate and by volume 1.75:4 and 1.75:2:4 respectively. 50% less mixing water than required for OPC was indicated.

The products from the works were said to be much in demand.

Research Institute C

In the process developed during the preceding 5 years, ready-burnt husk ash was bought usually from rice mills where it had been burnt in 1 metre Alternatively ash from husks burnt high piles. for parboiling of rice might be used. Two parts by weight of ash were mixed with one part lime and one part waste from a local industry. This waste gave higher strengths to the finished product, possibly due to the contribution of aluminates in the waste. Lime was bought in for pilot scale work at the Institute. The constituents were ground together for 3 hours in a 0.5 x 0.5 m rod mill, capable of giving 0.5 tonne per day.

Research into the strength of concrete specimens made with this product had led to the conclusion that 500°C was a suitable ignition temperature for the husks though 700°C was acceptable. Furthermore up to 20% of carbon in the ash seemed to be acceptable. Test results also indicated that concretes of 1:2:4 RHA cement:lime:sand, although weaker at 7 days, were stronger at 28 days than if OPC were used.

Some reinforced concrete samples had been 'kett in' water for up to two years ' soaking, but 'not' enough' was known at the time to-make any 'recommendations.

The rice husk cement had been used successfully for making the rendering on the small building which housed the rod mill (Figure 10).

The cost of production on a commercial scale of 16 tonnes per day was said to be £28 per tonne, and the selling price was £36 per tonne. Eight people would be required and the cost of setting up such a plant, complete with lime kiln, was said to be £30,000 plus £12,000 for land and buildings.

Entrepreneurs were required to pay £300 for the 'know-how', then 1% of the sales for the first 5 years. For this payment entrepreneurs received a one-week training course, and a written document describing the process, detailing procedures for various chemical and other tests, and giving a sample economic feasibility report. The report indicated that a plant of 16 tonnes per day capacity, operating 24 hours a day, 300 days a year, would require 2 ball mills, costing a total of £18,000, other machinery and fittings £3,000, pre-operative expenses of £4,000, contingencies £4,000, working capital for salaries and materials for one month's production, stock, stores etc., £21,000. The cost of a lime kiln was not mentioned in these data.

Entrepreneurs who had gained knowledge and experience by working at the Institute were building production plants at two locations. At one, accommodation buildings were still under construction. However, adjacent to the Institute construction had been finished and equipment installed, and this latter plant was visited. Three more parties had the know-how and had been trained. They planned to set up plants so there would be production in three States.

Production Plant Cl (using technology of Institute C)

To enable ex-students from Institute C to obtain practical industrial experience in management and manufacturing, a division of the Institute has set up 30 small factory buildings, complete with services, on an adjacent site. One of the units is for the production of rice husk ash cement. Equipment and materials (Figure 11) had been assembled ready for commissioning a few days before the visit, but unfortunately the 1.8 x 1.8 ball mill was found to have misaligned bearings when it was first run, so it was being dismantled at the time of the visit. Such a mill was too heavy to man-handle, so shear legs with lifting tackle had to be brought into lift it. The mill was to take a charge of 2 tonnes, plus the weight

of the balls. Husk ash was to be bought in ready-burnt, but two lime kilns had been constructed just outside the factory building. Other additives were seen piled against the factory wall. Proportions were to be measured out with gauge boxes, and a heavy steel truck was installed for removing the charge after milling. It was planned to automate parts of the process The whole process plant seemed well laid later. out, and the entrepreneur was enthusiastic, well-trained, and in a convenient position to call on the advice of the Institute's staff.

(This plant was reported to be working now.)

Research Institute D.

The process utilised not only rice husk, but also lime sludge waste from the sugar industry. The lime sludge was a gel, which had to be dried first, mixed with an equal weight of husk, rewetted, then rolled by hand into 80 mm diameter balls. These were allowed to dry in the sun (Figure 12), then laid in a long trench. A fire was started at one end and allowed to burn right through to the other. The cooled balls were then ground for one hour to give a product which would be marketed as a lime-pozzolana.

Approximately 700°C was reckoned to be a critical temperature for burning the husk. Below that temperature amorphous ash was produced, regardless of time of heating. Above, time of heating was important, so that more than 3 hours at 800°C or more than 1.5 hours at 900°C would give crystalline ash. However, one member of the staff reckoned the ash was 50% crystalline at 700°C and 750°C was the absolute maximum permissible. To convert the lime in the lime sludge into 800°C was quicklime, a temperature of over The crude trench burning method was necessary. claimed to give sufficient temperature, though actual measurements showed only 700°C. The trench method allowed excess air, which helped to burn off carbon from the husk, and to remove carbon dioxide from the decomposing lime. 12% residual carbon gave maximum reactivity. Burning time is adjusted to give a reasonably white ash.

Setting times of 0.5 hour initial and 10 hours final were reported. Concrete made from the RHA cements (1:2:4 the cement:sand:coarse aggregate) was less strong than when ordinary Portland cement was used. Where no fired clay bricks were available, RHA cement was suggested as a basis for concrete block manufacture.

Estimates for production cost had been made prior to commercial application. Land, buildings, machinery, etc., contributed to a capital cost of £10,000 and a similar amount might be required to meet annual costs.

The rendering (1:3 RHA cement:sand) on a brick wall, fully exposed to the weather for six years was inspected and found to be in good condition.

Some entrepreneurs were reported to have done experiments, and it was hoped that one would. commence production within a few months but at the time of the visit there had been no commercial exploitation of the process.

2.2 NEPAL

Research Institute E

The method used involved collection of ash (from . parboiling of rice etc.,) grinding in a ball mill, then further intergrinding for a total time of two hours with one third by weight of bought-in lime. Addition of 5-20% by weight of burnt clay had been found to give a more workable mix, but much grinding was required. A small proportion of ordinary Portland cement was added sometimes.

The product was not recommended for reinforced concrete construction.

Mortar could be made by mixing the product with three parts sand. However it was said that an equivalent low strength mortar could be made with OPC, using eight parts of sand, so to compete, the price of RHA cement must be much lower than that of OPC. In Kathmandu RHA cement sold at £55 per tonne while OPC was £90/tonne. It was claimed. that Government contracts specified OPC and never RHA cement, so reducing the chances of the use of the latter. However, the current demand for cement in Nepal was said to be 300,000 tonnes per year; only 40,000 tonnes was produced locally. Demand should not fall since the Government's five year plan for 1985-90 was to concentrate on house Bringing in imported cement, over the building. difficult terrain resulted in high prices. These would be even higher in more remote parts, so there was considerable scope for small-scale RHA cement production to make up the deficit. A new

OPC plant of 120,000 tonnes per year was to be built in the south of the country, but even so there would be a shortfall in production, compared with demand.

The Institute had basic laboratory facilities and some RHA cement test results were reported, indicating reasonably good properties.

Twenty applications for details of the production process were said to have been received from entrepreneurs. Two were already said to be operating within Kathmandu, and three others were reported. The product was said to be selling well. The Institute reckoned it would cost fl0,000 to set up a commercial plant.

Production Plant El (using technology of Institute E)

Rice grains for human consumption were being roasted on small husk-fire ovens. The husk ash was raked into piles out-of-doors (Figure 13), from where it was taken, while still hot, in wheelbarrows to the RHA cement production plant.

Ash was stored for two days and changed from dark grey to white. A small ball mill (0.7 x 0.7m) (Figure 14) was used to first grind the ash, then to intermix with lime, for a total time of two hours. The resulting fine powder was weighed into any available bags for sale (Figure 15) at £55 per tonne. Recommended mix for use was 1:3 RHA cement:sand.

Setting times of 1.5 hours initial and 3.5 hours final were claimed. A water requirement of 40% was quoted. Only about half a tonne could be. produced per day, but it sold well.

Production Plant E2

An entrepreneur commenced production of RHA cement three years previously and had spent over £6,000 to date. He had bought 'know-how' of an early method that Institute E had apparently offered. The method consisted of making balls from rice husks and lime sludge, so was similar to that seen at Institute D, but the entrepreneur had no success with the method so changed to another. He built two large circular brick and concrete domed kilns, 3m high and 6m in diameter (Figure 16). The ash was mauve in colour, and the only way it could be removed was by someone entering the dusty inside of the kilns. The ash was ground in three locally-made ball mills of each 0.9m long and 0.6m in diameter (Figure 17). Ball mill life was said to be two years. Lime and ash were mixed and put in gunny bags for sale. Maximum production rate was 0.75 tonne per day. A stock of some 9 tonnes was seen, which might deteriorate with long periods of storage.

The RHA cement had been sold at £60 per tonne, somewhat cheaper than ordinary Portland cement, quoted as costing £90 per tonne.

For use, a 1:3 by volume RHA cement:sand mix was usually suggested. The cement could be used for a mortar, render and flooring, but not for reinforced concrete work.

Since the properties were poor, and it was likely that ash temperatures were too high, it was suggested that husks be burnt in much smaller quantities, in the first instance by dividing an existing kiln into several compartments. Temperatures might be monitored with a thermocouple.

2.3 PAKISTAN

Research Institute F

Rice husk was being used increasingly as a fuel, for example half of the existing brick kilns were said to use it, so it was becoming less abundant and more expensive. Three new OPC plants were planned so that eventually there would be a surplus for export.

Nonetheless, there was a case for production of RHA cement. Firstly it could have specific properties, such as better chemical resistance than OPC, so it could be of particular use, for example for floors in the food industry where acid resistance would be a benefit. It was said that in big towns businessmen were not interested in small investments, but for special-purpose cement making, larger plants might be considered. Secondly, in remote rural areas there was a need for cementitious materials, but there were increased transport difficulties and costs. However, rural people had a fondness for locally made things, so small scale RHA cement may be very acceptable in that situation. Research had been undertaken at laboratories and put into full scale practice by an Agricultural Corporation (see

-15

below), but it was hoped that the method could be tried out in a model village to build confidence with the people, then presented to others as a proven package. The estimated cost of setting up was only £1,600, and might be taken up by cooperatives in the rural areas. It was thought that RHA cement would be made for £10 per tonne, which was much less than the current selling price of OPC at £100 per tonne, giving a good margin for error and profit.

Husks were burnt in special incinerators made from oil drums, or in large heaps, but in either case the temperatures were said to be limited to 600 to 700°C. After grinding, the ash was mixed with lime.

The Institute's extensive laboratory facilities were visited. Fast burning was found to give black ash, which became white on standing. It was claimed that more than 4% carbon in the ash resulted in a loss of strength in use, though workers elsewhere have found that even 15% is acceptable. It had been found that an addition of 10% of OPC gave better workability.

Adjacent to the laboratories were well-equipped workshops. Two ball mills were in the course of manufacture, each 1.3 x 1.3m, which might be used for work on RHA cement (Figure 18).

<u>Production Plant Fl</u> (using technology of Institute F)

The Agriculture Corporation had been producing a large quantity of rice husk and sought a useful method of disposal. Consequently they set up a plant which was said to cost £1,600 and could produce 3 tonnes per day of rice husk ash cement. This was for use in their own construction programme.

The husk had been burnt in a heap 2.5m high, at 600°C (checked with a thermocouple). Ash was ground in two ball mills each 0.9 x 0.8m for 5 to 6 hours, using hard steel balls as the grinding medium, then 30% by weight of lime was added. The resulting RHA cement was used in the proportions of 1:3 RHA cement:sand.

However, the demand for husks as fuel increased and it was found to be economic to sell the husks rather than make RHA cement, so the plant ceased operation after only one year, during which time only 100 tonnes was produced. Consequently the plant was not visited.

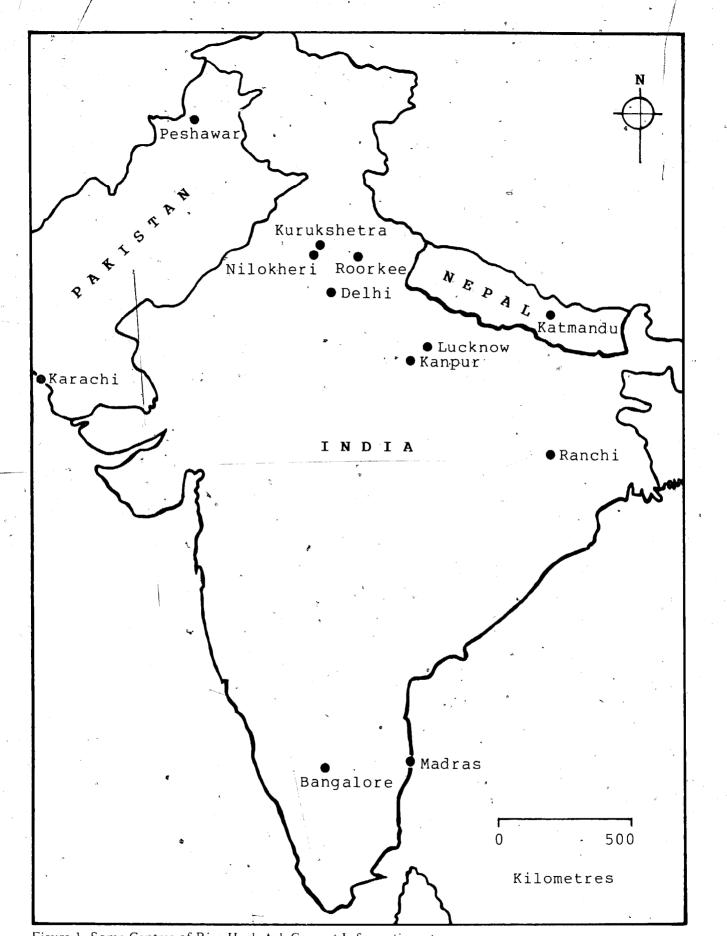



Figure 1. Some Centres of Rice Husk Ash Cement Information, Research and Development in the Indian Sub-Continent










Figure 6. Ball mill at Nilokheri



Figure 7, Prof. P.C. Kapur with DB memorator of Kanpin-





Figure 8. Heap burning of rice husk at Kurukshetra



Figure 9. Mr. Lalit with new ball mill at Kurukshetra



Figure 10. Rice thisk ash cement rendering at Institute (



Ligure 11. Nearly-complete production unit at Plant C1.





Figure 13. Rice husk ash is raked out from small oven in Kathmandu



Figure 14. Ball mill etc., Kathmandu




Figure 15. Author and Mr. R.D. Shrestha with bagged cement for sale at street-side




Figure 16. Large incinerator at Patan





Figure 17. Mr. M.P. Dabadi with three ball mills at Patan



1 -

COMPARISON OF PRODUCTION METHODS AND RECOMMENDATIONS FOR USE

To facilitate a simple comparison of the methods, Table 1 shows the size of plants, usual sources of the basic raw materials, grinding time in the ball mill, and number of employees. Data can only be regarded as approximate in most cases. The wide variation in grinding time at Institute B is by design: soft ash required shorter time than hard ash. Many plants were not completely operational at the time of the visit, though methods were discussed and some equipment and materials inspected, as detailed above.

Plant capacity was very small in all cases, averaging approximately 4 tonnes per day.

Methods were nearly equally divided between those burning husk in special incinerators and those buying in ready-burnt material, but most operators bought ready-burnt lime. OPC and aluminates were always bought ready made.

Grinding time varied by several hours about a mean of 3.5 hours.

The numbers of employees was difficult to assess in some cases, but averaged approximately seven per plant.

The success of the operations seemed to vary immensely. Some were well run profitable businesses, while others were losing money. Research carried out in some institutes had been applied by entrepreneurs, in other cases entrepreneurs had installed equipment and were ready to commence production. Some research had not yet got beyond a basic agreement with an entrepreneur, as detailed above.

Mix proportions used in manufacturing RHA cements and for their use in mortars are summarised in Table 2. In general one part of lime has been mixed with two of RHA by weight, but with OPC and aluminates one part has been mixed with only 1.5 of RHA. For use as mortar the recommended mix is in the proportions of one part RHA cement to three parts of sand by volume generally, but this varies depending upon RHA cement quality and mortar quality required.

20

TESTING SAMPLES IN UK

4.

5.

Samples of ashes and RHA cements were collected where possible, and brought back to England for test under standard conditions. Ashes were examined by X-ray diffraction techniques to determine whether they were amorphous or crystalline. Ashes were mixed with half their weight of fresh hydrated lime and then tested in the same way as the ready-made RHA cements. Methods were based on those specified in the British Standard Specification for Cement, BS 12:1978. Soundness of the materials was done by the Le Chatelier method, initial and final setting times with the Vicat apparatus, using pastes, when sufficient material was available.

For compressive strength tests, cements were mixed with three times their volume of graded sand (BS 4451) and cast into 25mm cubes (smaller than BS 12). The quantity of water in each mix was that necessary to give a standard workability. In addition to testing after 7 and 28 days storage at ambient temperature (20° C), an accelerated test was carried out using an elevated temperature (50° C).

Table 3 identifies the nature of the samples taken at the various places visited. It is not possible to say how representative the samples were of production over a long period.

RESULTS OF UK LABORATORY TESTS

Results of tests are divided into three separate groups. First the samples of 'as-sold' RHA cement made using local lime and ash, then those 'as-sold' using OPC etc., and ash, and finally the mixture of a standard UK lime with the ash. Results are given in Table 4.

5.1 Compressive strength

In accordance with common practice, 1:3 cement:sand mortar was made but because of small quantities of material available 25mm cubes were cast and cured at 20° C then tested at 7 and 28 days. In addition an accelerated test was carried out by keeping some cubes at an elevated temperature of 50°C from day 4 to day 7, cooling for one hour, then testing. At least three cubes were used for each test, and results showed very good reproducibility. Of the 'as-sold' RHA cements, the lime/ash were not as strong as the OPC/ash in 7, 28 and 7. (accelerated) day tests. The apparent exception, lime/ash B probably owes its higher strength to the incorporation of a small proportion of OPC. The lime/ash 'as-sold' cements were not as strong as the mixtures of ashes with UK lime, in general, perhaps due to the relative freshness of the UK lime.

Inspection of data in Table 4 shows that 7-day accelerated test results give an approximate indication of 28-day strength under ambient test conditions.

Overall, the materials gain approximately three times their 7 day strength by 28 days. This ratio does not differ significantly between lime and aluminates, though where OPC is used in the mix there is slightly faster development of early strength.

5.2 Soundness

Le Chatelier's method, with a split ring mould and pointed indicators to amplify any movement, was used. No significant expansions were found in any of the samples tested.

5.3 Setting Time

The Vicat apparatus, with its penetrating needle and attachments was used. Initial setting times varied widely from 3 to 30 hours, and final setting times from 10 to 36 hours.

Within each of the two groups of 'as-sold' cements (i.e. the lime/ash and the OPC or aluminates/ash) the higher the compressive strength the faster were the initial and final sets.

5.4 Crystallinity

X-ray diffraction analysis of each ash sample showed that three were mainly amorphous while the others were crystalline. Results are detailed in Table 5.

COMPARISON OF PRODUCERS DATA WITH UK RESULTS

6.

The properties of RHA cements which were claimed for the various as-sold products during the visit are listed in Table 6, which is in the same format as Table 4 for ease of comparison.

Compressive strengths claimed were up to about three times greater than those found in the UK tests in spite of the fact that smaller cubes used in the UK would give greater strength. An exception was the Institute C samples, at 28 days. Possibly the claimed higher values were partly due to materials being more fresh.

Soundness data reported by producers showed slightly greater expansions.

Setting times claimed were faster than UK results show. Again this could be due to material being more fresh. The E2 sample was an exception.

Some data was collected on fineness.

7. <u>COMPARISON OF EXPERIMENTAL DATA WITH</u> STANDARD REQUIREMENTS

There is no existing standard specification entirely relevant for rice husk ash cements. Table 7 shows the requirements of standards for materials intended for a similar use. The most relevant is IS 4098-1967, the Indian Standard for Lime-Pozzolana Mixture.

Producers data for as-sold lime/ash products meet the highest requirements of IS 4098 (LP 40), but UK tests on the same materials show some of them only satisfy the minimum requirement (LP 7). UK lime/ash mixes meet the highest requirement. Mixes containing OPC, being stronger, exceed the highest requirements of IS 4098, and some even exceed requirements for OPC. It is difficult to be accretain of the exact composition of the samples, and as noted above in the accounts of site visits, it is known that aluminates, OPC and PPC are always used in some products, but they may be incorporated sometimes in others.

Initial setting times claimed by producers are near the requirement of IS 4098. UK tests show longer initial setting times, but this is allowable in the standard. Final setting times claimed are quite fast, within the fastest limit of IS 4098. All UK tests are within the slowest rate of that standard.

Fineness of the RHA cements quoted by some manufacturers is finer than required for OPCs. IS 4098 requires 10% (maximum) retained on a 150-micron sieve, so available data cannot be compared directly with this.

8. ECONOMICS

The economics of the various production methods were difficult to compare, due to the different Information, of amounts and the possible inaccuracy of information obtained. For example, the Institute A provided detailed costings, which applied to the commercial production unit Al, and although Institute B gave figures, the plant Bl was so different from the general model that the . 🍘 figures might be considered inapplicable and no data other than selling price was revealed by the entrepreneurs at Bl. Costs of raw materials vary continually, and the numbers of workers is difficult to define accurately.

The price of OPC in India had been Government controlled, and kept uniform throughout the country until one month before the visit. A third of production was then released on to the free market, and its price escalated rapidly from £50 per tonne (controlled) to approximately £95 per tonne (free). This would appear to increase the selling price advantage of RHA cement, though it would increase production cost of those RHA cements containing OPC. Thus prices were in a state of flux at the time of the visit to India.

Nevertheless some comparative data is presented in Table 8. The cost of ash is generally low. In some cases it is only the cost of transportation of husk from the rice mill to incinerator. Some expenditure is inevitable in the burning process, . but is not necessarily included in the figures obtained and quoted in the table.

Cost of lime must be important but would vary. For example at Plant E2 in Nepal the entrepreheur spoke of preferring Indian lime which was more expensive than local lime, so the higher figure is quoted on the table. The cost of making RHA cement could not always be obtained. Where it is high, selling price is high.

Selling price of RHA cement varied from £27 to £60, with the exception of the Institute D price which was hypothetical, as it was not actually in commercial production. The plant in Pakistan only, made RHA cement for use by the owning organisation, not for sale, so no selling price could be quoted.

Prices for OPC were obtained in all three countries, though not at every location visited. Overall, the selling price of RHA cement was approximately 45% of the price of OPC. However there are two conflicting factors which should beconsidered as they affect the extent of this apparent price "difference" in its effect on the user of the product. Firstly the bulk density of RHA cement may be only two thirds that of OPC, so for a mix specified by volume (as is common) less weight of RHA cement will be required than for The cost advantage of RHA cement would be OPC. improved therefore to 2/3 of 45% or 30% of OPC Secondly, on the other hand, the strength cost. the normally suggested of 1:3 mix of RHA cement:sand for mortars (see aboye) could be equalled by a less rich (say 1:7) OPC:sand mix. Thus 2.3 times as much RHA cement may be required for an equivalent mix, bringing the cost advantage to the user of RHA cement to 2.3 times 30% or 70% of OPC cost.

Capital cost for setting up plant was obtained from most places visited. There was no way of checking the details in some instances. The relatively low cost quoted for the Pakistan plant is surprising, but may exclude some items of cost included in the other figures. Cost in Nepal at includes cost of abortive experimental E2 production. Since plants are of different size outputs, direct comparison of capital cost has little meaning, so these figures may be divided by the plant capacity, giving for, India a capital cost per tonne per day of between £3,000 and £4,000.

Net annual cost figures were obtained from some places and found to be of the same order as the capital cost. For comparison these net annual cost figures may be divided by the annual tonnage produced, when it is seen that net annual cost is approximately £20 per tonne; individual figures agree with the cost of making one tonne quoted in the same table.

More detailed calculations by two of the Institutes lead to calculated returns on investments of 32% and 20%.

CONCLUSIONS

9.

1.

2.

5

It has been amply demonstrated that RHA cement can be made using simple technology not only on laboratory or pylot scale, but also as a commercial venture producing several tonnes of product per day.

To maintain production, supplies of raw materials must be continuously available or stock-piled. Power must be available especially for ball mills, with no more than infrequent short interruptions, or ball mills must be over-size capacity to allow for these interruptions.

To maintain sales of the product, especially when alternative materials are available, the RHA cement must be of a consistently high quality. It is best to burn husk at no more than 700°C.

Several variations of the basic process are available. Ash and lime alone, which constitute a type of lime-pozzolana mixture, can give a useful cementing material. When particular local conditions permit, the basic mixture of ash and lime may be modified with advantage.

Controlled burning of husk in specially made incinerators though desirable, is not essential to producing a good RHA cement. However it is probably desirable in order to get a cement of consistent properties. Chemical analysis and fineness determinations might have been done on these samples with advantage in helping to understand their behaviour.

Husk burnt in large quantities is likely to be crystalline. Amorphous ash is produced when smaller quantities are burnt with plenty of air. 10 to 20% of carbon in the ash may be acceptable. If ash of various qualities is to be accepted, it may be necessary to adjust grinding times in order to develop sufficient strength in mixes with time.

41-3 g

The ash from plant Al, though amorphous and said to be ground very fine; produced surprisingly low strength mortars. The crystalline ash from Bl produced surprisingly high strength mortars.

The RHA cement has properties which make it suitable for mortars and rendering, that is to say for use as a masonry cement. Some of the products tested meet performance requirements of BS 5224:1976. Some meet IS4098:1967. Concrete for general work could be made, though strength may not be as high as with OPC. There is no evidence that RHA cement concrete allows corrosion of embedded steel but at the present time it is not recommended for reinforced concrete work.

RHA cement may cost only 45% of the cost of OPC in the market. Mortar made with RHA cement may cost only 70% of equivalent OPC mortars.

There ma y be additional technical advantages' in some possible areas of use of RHA cements. Heat generated during hydration may be less than that of OPC, so lower thermal stresses would result if RHA cements were used in massive concrete structures. Where concrete aggregates may be reactive with lime released during setting of OPC, which in some instances has lead to disruptive stresses being set up, RHA cements may possibly show less reaction with those aggregates: Chemical resistance, to acids and sulphates, may be enhanced if RHA cements are used instead of " OPC.

10.

11.

7.

8.

9.

12. Guidelines for design of 4-tonne per day small-scale plant burning its own limestone and husk to make RHA cement: Capital investment £12,000

Net annual cost Workforce Materials

8 people 12 tonnes rice husk per day 2 tonnes limestone

£12,000

Equipment to include

Selling price Mix proportions

10.

1.

2.

z connes trimescone
per/day'
small incinerators
with open-work
sides, lime kiln
ball-mill,
operating for 3
hours per batch £40 per tonne
RHA cement may
consist of 1 part
lime - 2 parts ash
by weight, mortars
may be made from 1
part RHA cement -
3 parts sand by
volume

Detail will vary considerably, depending upon local circumstances.

RECOMMENDATIONS

Incinerators for burning husk should allow plenty of cooling air which will also help to keep carbon content low. This is more easily achieved in small incinerators than in large heap burning. The temperature should be limited to 700°C maximum to avoid formation of crystalline ash.

Heat generated by combustion of ash should be usefully employed, for example for drying foodstuffs.

The period of grinding in the ball mill should be adjusted to the minimum necessary to produce the required properties in the RHA cement. Specially burnt ash should be ~ soft and require less grinding, but if ash is bought in ready burnt, having already contributed its heating value in some process, longer grinding may be necessary in order to produce a satisfatory RHA cement. Inhalation of dust should be avoided as far as possible, since the extent of the health risk is not fully understood at present.

At present it would be advisable to market , the material, as a cement for masonry. Packaging should be clearly marked to differentiate RHA cement from other types of cement.

5.

6.

7.

8.

Liaison should continue with the institutes and entrepreneurs already visited. Institutes will be in possession of new information. Some entrepreneurs had only just commenced production, others had not started, and one was recommended to make changes, at the time of the visit, so subsequent production results would be of interest. Further advice might be welcomed by entrepreneurs.

Information should be sought on the unformity of product quality from various plants over a long period. Quality should be recorded and producing countries should compile standard specifications.

New areas for application of this technology should be found in other rice growing countries where there is a shortage of cementitious materials.

TABLE 1

COMPARISON OF PRODUCTION METHODS INVESTIGATED

		•						4		
							Grinding	Period ·		
			Plant	Raw 1	Materia	ls 🔨	in bal.	l mill		
		Scale of	capacity	and	sources	3	(hou	urs)	Number	
		production	(tonnes)						of	Notes
Country	Location		per day	Ash	Lime	OPC etc	Ash only	Total		
		4			-		· · · · · · · · · · · · · · · · · · ·	9	employees	(at time of visit)
			•		i e				0	
	1				 			• 5*		
India	_A1	Commercial	2	S	s	-	1.5	2	8	Production stopped
						· ,				temporarily
	B	Pilot:	1.5	S	В	В	-	2 - 6	_	Not being used
	•			-						net being user
	• B1 /	Commercial	8	S*	В	В	5	5.5	8	Production delayed
				~		2			0	temporarily
					ļ					
	C	Pilot	0.5	В	В	В		3		Not running
	C1.	Commercial	16	B	ร้า	B		3	8	Not yet in production
			· · · · ·	<i>L</i>						I NOT AGE TH PLOGUETON
•	D	Pilot	5	S	В			1	15	No longer in the
			,	5	dried			[• Ⅰ }	<i>ا</i> م ⁽¹ 1	No longer in
				· .	1					production
Nepal	E1	Very Small	0.5	Ъ	sludge B					
перат		Commercial	0.5	D.	_ ם		1.5	2-3.5	2	Working
						•		•		
	E2	Commercial	0.75	В	В	-		K , , , , ,		
			0.75	. д	B	-		probably	3,	Working but product
		4	- 1					6		not selling
Pakistan	F1	Commercial		ъ		 				
TAKISLAH	I. I. [commercial	3	В	В			5-6	· · · ·	No longer in
	1 I 1 I		•	•						production
	اا	İ	i		ii	· · · · · · · · · · · · · · · · · · ·				

Bought-in ready-burnt from large scale burning elsewhere.
Bought-in ready-burnt from small scale burning elsewhere.
Specially burnt in purpose-built incinerator or kiln at RHA cement plant.

Some B

38-1

` `	ı	ша'			5 1 1
			Proportions of in RHA cement (Proportions of mortar (by volume)
Countr	y Lo	cation	Lime:ash	OPC:ash	rha cement: sand
India	A1 B B1 C D		1 : 2" 1 : 2.5 1 : 1.5 plus additives 1(lime sludge) : 1	1 : 0.5 to 1.5 - 1 : 1.5 1*: 1	1 : 4 1 : 1.5 to 4 1 : 2 to 5 1 : 2.5 1 : 3.5 to 4.5 1 : 3
Nepal	E1 E2		1:3		1 : 3 1 : 3
Pakist	an F1		1 : 2.25	1 	1:3

TABLE 2 MIX PROPORTIONS USED IN MANUFACTURING RHA CEMENT AND IN USE AS MORTARS

* Not OPC, but equal weights of lime and an aluminate waste.

TABLE 3 RICE HUSK ASH MATERIALS SAMPLED

`				1	
ļ		·····	-T ²	rpe of sample with samp	ole reference number
	_	2		A	OPC or aluminate/
~~	Country	Location	Ash -	Lime/Ash cement	Ash cement
	India	A1	.2	1	- 10
	%	В В1 С	12 13 -		3 15,16
- 1 	Nepal		7	ر 6 4(with brick dust)	
1		E2	8	9	. –

4

-40-

Ņ

		<u> </u>	الرد			•	
	 	Compress 25 m	sive Streng n mortar cul	th (MN/m ²) bes	Soundness	Setting (hours) Vi	
Type and source of sample	Sample No.	7 day 20°C	28 day . 20 [°] C	7 day 50 C	Le Chatelier ₍ Expansion (mm)	Initial	Final
1) Lime/ash products, as sold India A1 P (a)	1	0.5	2.2	1.6	-	· 30	40
B Nepal E1 E1 (20% brick dust)	11 6	5.7 1.5 0.9	14.5 6.2 4.3	14.7 3.2 3.5	- 0.5	- • 12 10	- 20 24
E2 2) OPC or aluminates/ash products	.9	0.34	3.8	1.7	1	10 -	24 24
as sold India B B1 (with PPC)	10 3	10.0 10.3	16.6 15.6	16.5 15.2-			- 10
C - slow set C - normal set	15 16	3.6 4.4	10.7 14.5	8.9 10.4	0 : 5 • 0.5	28 • 3	36 24
3) UK lime/ash India A1 B (specially burnt ash) B1	2 12 13	2.1 8.0 3.4	4.6 10.5 7.2	3.9 9.1 6.2	- - 1		- 24
Nepal E1 E2	7 8	6.4 0.07(ъ)	10.6 0.41	9•5 0•96			-

TABLE 4 PROPERTIES OF RHA CEMENTS, DETERMINED IN UK LABORATORIES

(a) may include 10% OPC (b) not all cubes tested successfully

 : :		• • •	· .		; 		
	•	NEPAL	· · · · ·	· · · · · · · · · · · · · · · · · · ·	INDIA	Country	2 2 2 2 2 2 2 2
n	E2	E.	в <u>н</u>	т	A1 ,	Location	, <u> </u>
	 00 ^	ר	13	12	N ,	Sample No.	
, 2DZ portAmorbia	Mainly CRYSTALLINE Tridymite	Mainly AMORPHOUS plus minor	crystalline quartz	crystalline quartz Mainly AMORPHOUS plus minor	Mainly AMORPHOUS plus minor	State and Minerals identified in Ash	

2

TABLE 5 RESULTS OF X-RAY DIFFRACTION ANALYSIS OF RICE HUSK ASHES -

۴

TABLE 6 PROPERTIES CLAIMED BY PRODUCERS

.

¢

	Compressive Strength (MN/m) 50 mm mortar cubes) Soundness Le Chatelier Expansion	Setting Time (Hours)	me (Hours)	Fineness Blaine
Type of Cement and Producer	7 day 28 day		Initial	Final	(m^2/kg)
1. Lime/RHA cement product INDIA A1 (1)		a start	5	1	1 000
ά Ω	62 11 11 11	-	1.5 0.5 to 1.5	* 8 to 10	200
NEPAL E1 C	15 15 8 8 (2)	<i>I</i> ← I	<u> </u>	48.7	1 F
PAKISTAN F1	16	0	3	, , ,	400
2. OPC or Aluminate/RHA cement product					
INDIA B (PPC).	27 • 42 4		0.5 21	23.5	, , ,
composition)	6	^ل ابر 	, N	۲ <u>۵</u> ۰۰	I
1. May contain 10% OPC 2. 3 weeks, 1:2:4 concrete mix.					

1-

ø

-43-

ŧ

....

				7					•		
	225	1 5.	0.75	-10 -	، ۲ ۹		- 23	ent	11 78 Portland Cement	BS 12:1971 :1978 Ordinary Por	BS Ord
	225	ار ر	0.5	10	1	I	22	menu ent	rzolana Ce tland Cem	rortiana-rozzoiana Cemenț IS 269-1967° Ordinary Portland Cement	IS Ord
-44-	300	48	0, N N 5	10	1 0N 11	С л и и	0.3 17.5	₽ ₽ ₽ ₽ ₽ 20	Type LP Type LP	IS 1489-1967	SI
		24	N	Firm no cracking	4	1 1	Ň	P 40	Type LP	4098-1967	IS
	Fineness Blaine (m ² /kg minimum)	ne Vicat Final (hrs maximum)	Setting Time Initial (hrs minimum) (Soundness Le Chatelier Expansion _ (mm maximum)	jh minimum) <u>28 day</u>	ssive strength cubes (MN/m)	Compressive Mortar cube			Standard	
			SH STANDARD (BS)	(IS) AND BRITISH S		INDIAN STANDARDS					
			STANDARD SPECIFICATIONS		REQUIREMENTS OF	TABLE 7					• • • • • • • • • • • • • • • • • • •

B ECONOMICS - COMPARISON OF VARIOUS PRODUCTION METHODS

.

L									-			
÷					Cost of	Selling	Local Selling		Capital		Net	Retur
			Cost of	, L	making	price of	price of	Capital		Net	annual	on
	-		ash a		RHA cement	RHA cement	ÒPC 🔸	Çost		annual	cost	Inves
			£ per	£ per	f per	f per	£ per	, сн3	+-		per tonne	
	Country	Location		tonne	tònne	tonne	tonne		per day £	۔ ج	ન્ન	
·				•					-			
 \					· • • •			~~~	• = .			
	India	A1	, -	8		27	95	12,000		12,000	18	32%
	۰ ۲	m	•	¢	30	50	higher than	1,000	5,000	8,000	15 to 30	
							the cement	<u> </u>	•	to 14,000		
		Ē		ر 		40 to 52		,				
		с 	1 2		, 28	36		.42,000	2,500			
 ·	. –	A			10	ţ,	•	10,000	2,000	10,000 -	10	20%
	Nepal	E -	•			55	6	10,000	6			
		E2	10	40		09	6	6,000	8,000			
	Pakistan		€N , ,	÷	10	not sold	8	1,600	200		·	
'												
	~				•		•					

•

1

•

TABLE 8

-45-